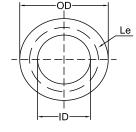
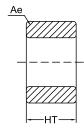


SPECIFICATION FOR APPROVAL

Material

Production:	Si-Fe Cores
FUAN.P/N:	KSF268-090A
AL:	215(nH/N²)±8%
Material:	90 μ
Coating Color:	Blue
Coating material:	ероху
Coating Breakdown	n Voltage: 1000V, 0.5mA, 2Sec



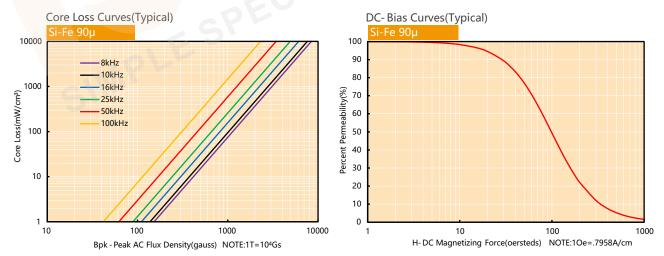


Physical Characteristics

Bef	ore Coat	ing	Af	ter Coati	ng					Weight	
OD(Max.) in/mm	ID(Min.) in/mm	Ht(Max.) in/mm	OD(Max.) mm	ID(Min.) mm	Ht(Max.) mm	Le(cm)	Ae(cm²)	V(cm³)	W(cm²)	(g) (ref.)	Quantity (Pieces)
2.677 68.00	1.417 36.00	0.787	69.34	34.70	21.40	16.330	3.104	50.690	9.452	384.9	45

Electrical Parameters(Typical) Temperature(25°C±2°C

Test Item	Test Condition	Value(Typical)	Test Instrument
		value(Typical)	lest ilistrument
Inductance	φ0.80mm/87Ts, 20kHz/1V, I=0A (Evenly full windings)	1627µH±8%	CH3302
DC-Bias	φ0.80mm/87Ts, 20kHz/1V, I=15A(H=100Oe) (Evenly full windings)	703.6µH(Min.)	WK3255B+WK3265B
Core Loss	50kHz/1000Gs	750mW/cm³(Max.)	SY-8219
Remarks	Set the internal resistance of LCR meter to 100Ω .		



Si-Fe® Cores (KSF Series) is made from 94% Fe and 6% Si. It is named XFlux by Magnetics and MegaFlux by CSC. It has a saturation flux density of 16000Gs and excellent DC-Bias characteristics. Its core loss is lower than Iron Powder Cores and have no problem of Thermal Aging. It is specially suitable for applying in, High Current Power Choke, Power inductor for energy storage, PFC Chockes and so on. It is also widely applied in solar, wind energy, hybrid powered vehicles. Permeability that we can produce now is 26ui-90ui, toroid and block shape.