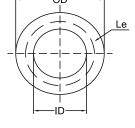
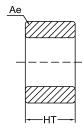


SPECIFICATION FOR APPROVAL

Material

Production:	Si-Fe Cores
FUAN.P/N:	KSF157-026A
AL:	35(nH/N²)±8%
Material:	26 μ
Coating Color:	Blue
Coating material:	ероху
Coating Breakdown	Voltage: 1000V, 0.5mA, 2Sec



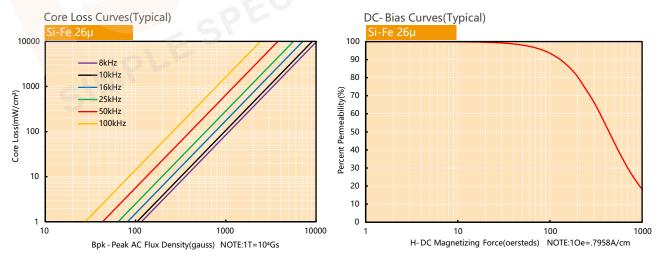


Physical Characteristics

Before Coating		After Coating						Weight	Box		
OD(Max.) in/mm	ID(Min.) in/mm	Ht(Max.) in/mm	OD(Max.) mm	ID(Min.) mm	Ht(Max.) mm	Le(cm)	Ae(cm²)	V(cm³)	W(cm²)	(g) (ref.)	Quantity (Pieces)
1.571 39.90	0.949 24.10	0.571 14.50	40.72	23.30	15.37	9.840	1.072	10.500	4.262	70.2	150

Electrical Parameters(Typical) Temperature(25°C±2°C)

Test Item	Test Condition	Value(Typical)	Test Instrument	
Inductance	φ1.2mm/52Ts,20kHz/1V,I=0A (Evenly full windings)	94.6µH±8%	CH3302	
DC-Bias	φ1.2mm/52Ts, 20kHz/1V, I=45A(H=300Oe) (Evenly full windings)	58.3µH(Min.)	n.) WK3255B+WK3265B	
	φ1.2mm/52Ts, 20kHz/1V, I=60A(H=400Oe) (Evenly full windings)	φ1.2mm/52Ts, 20kHz/1V, I=60A(H=400Oe)		
Core Loss	50kHz/1000Gs	980mW/cm³(Max.)	SY-8219	
Remarks	Set the internal resistance of LCR meter to 100Ω .	•		



Si-Fe® Cores (KSF Series) is made from 94% Fe and 6% Si. It is named XFlux by Magnetics and MegaFlux by CSC. It has a saturation flux density of 16000Gs and excellent DC-Bias characteristics. Its core loss is lower than Iron Powder Cores and have no problem of Thermal Aging. It is specially suitable for applying in, High Current Power Choke, Power inductor for energy storage, PFC Chockes and so on. It is also widely applied in solar, wind energy, hybrid powered vehicles. Permeability that we can produce now is 26ui-90ui, toroid and block shape.